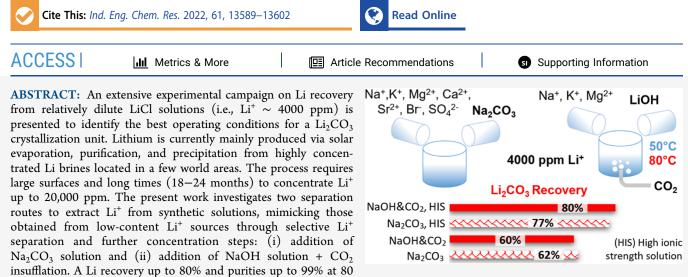
pubs.acs.org/IECR

Recovery of Lithium Carbonate from Dilute Li-Rich Brine via Homogenous and Heterogeneous Precipitation

Giuseppe Battaglia, Leon Berkemeyer, Andrea Cipollina,* José Luis Cortina, Marc Fernandez de Labastida, Julio Lopez Rodriguez, and Daniel Winter*



 $^{\circ}$ C and with high-ionic strength solutions was achieved employing NaOH solution + CO₂ insufflation and an ethanol washing step.

1. INTRODUCTION

The increasing demand of raw materials has pushed researchers and industrials to seek for new alternative solutions to overcome the limited availability from typical sources (e.g., mines and ores). Seawater, brines, and bitterns have been extensively studied as promising alternatives for the extraction and recovery of valuable and crucial elements¹⁻⁴ such as magnesium (Mg²⁺), lithium (Li⁺), rubidium (Rb⁺), strontium (Sr⁺), and so forth. Seawater contains almost all the elements of the periodic table, although many elements are present in very low concentrations. Seawater bitterns, such as those generated in saltworks, are more concentrated than seawater. Within saltworks, seawater goes through a natural process of evaporation and fractional crystallization, aiming at producing sea salt and very concentrated brine (bittern) as a byproduct.⁵

Lithium, recently defined as "the new white gold",⁶ is extensively employed for the production of lithium-ion batteries, which are widely used thanks to their high specific energy density (100–265 W h/kg) and lifespan cycles (400– 1200), making them the most suitable technology for electrical vehicles and portable electronic devices.⁷ The industrial lithium demand has increased sharply, and it is foreseen to increase from 237,000 tons of lithium carbonate equivalent (LCE) in 2018 to 4.4–7.5 million tons of LCE by 2100.⁸ Li⁺ is the 14th most abundant element in seawater with an average concentration of 0.17 ppm. From statistics, it can be estimated that a total amount of elementary lithium between 230,000 and 250,000 megatons (Mt) is contained in seawater,⁹ equivalent to 1,200,000–1,300,000 Mt of lithium carbonate (LCE), thus orders of magnitude higher than present and future world demand. However, novel and innovative processes have to be developed to recover and extract Li⁺ from low-grade and unfavorable sources. So far, most of the exploited world's Li⁺ reserves are high-content Li⁺ brines located at few geo-graphically specific sites, for example, Chile, Bolivia, China, and Argentina.^{6,8} An example is the Salar de del Hombre Muerto brines (north-western Argentina) that contain more than 1000 ppm Li⁺.¹⁰

In the last 20 years, research efforts have been put for the development of novel processes for the recovery of lithium from low-grade and unfavorable deposits as for lithium end-life waste batteries,¹¹⁻¹⁴ wastewaters from oil and gas fields,¹⁵ and low-lithium-content brines/bitterns.¹⁶⁻¹⁸ Although Li⁺ content in bitterns is lower than that in salty brines reserves, as it reaches values from 2–3 ppm up to 20 ppm in Egyptian bitterns,¹⁶ saltwork bitterns are generated every year starting from seawater and are, therefore, a more sustainable and continuous source of Li⁺ compared to salty brines accumulated in thousands of years. In this context, the SEArcularMINE

Received:April 21, 2022Revised:July 27, 2022Accepted:August 8, 2022Published:August 30, 2022





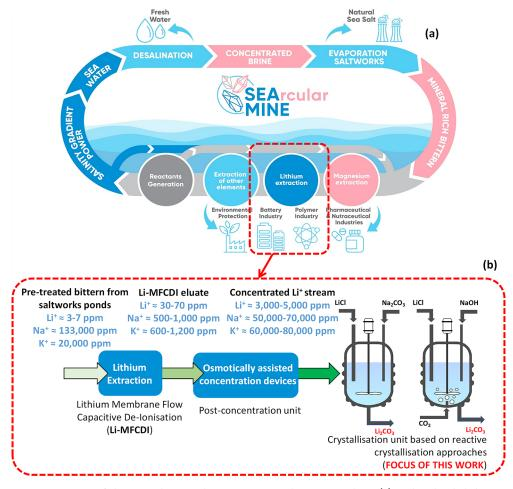


Figure 1. Schematic representation of the general SEArcularMINE-integrated treatment chain (a) and a detailed description of the lithium separation/concentration/recovery steps within the chain (b).

European project aims at valorizing spent bitterns produced by the traditional and still widely employed saltworks (a schematic of the SEArcularMINE-integrated treatment chain is shown in Figure 1a. Among the other minerals, lithium is going to be recovered for the first time employing a novel membrane-based electrochemical Li⁺ separator (Li-MFCDI), which separates lithium ions from the bittern into a receiving solution. The Li-rich MFCDI eluate is further concentrated using osmotically assisted concentration devices, and finally, the Li⁺-concentrated solution is fed into a crystallizer unit to recover Li⁺ in the form of carbonate salt (a scheme of the lithium separation/concentration/recovery steps within the chain is shown in Figure 1b). The overall Li⁺ recovery stage allows concentrating the Li⁺ from 3 to 7 ppm, in the original bittern, to a final concentration of 3000-5000 ppm, thus enabling the possibility of solids separation in the crystallizer. It is worth noting that the Li-MFCDI separator is not expected to be ideally selective toward the passage of Li⁺, especially with the extremely high starting concentration of other monovalent ions; thus, a significant presence of other ions in the Li-MFCDI eluate is expected too, within the range of concentration qualitatively indicated in the scheme in Figure 1b.

1.1. Overview of Current Strategies for $Li_2CO_3(s)$ Production and Motivation of This Work. The most important commercial Li^+ compound is $Li_2CO_3(s)$ that accounts for 60% of the market share of lithium-based commercial products, 19 followed by lithium hydroxide LiOH(s) (23% market share).⁷

Starting from Li-rich brines, the major process for recovering lithium from brines is the lime soda evaporation process that typically consists of stages starting with concentration by evaporation, impurity removal, and precipitation. Li⁺ is then recovered by using soda ash (Na₂CO₃) to obtain Li₂CO₃ with a 99.5% purity. In Section 3.4, several precipitation approaches using Na₂CO₃ as a precipitant agent are discussed. Further processes based on adsorption, precipitation, and on ion exchange/solvent extraction processes were also presented in the literature.^{16,20,21}

The possibility of using CO_2 to recover lithium as a contribution to the circular economy and environmental sustainability was also addressed in the literature by several fundamental studies, which, however, have not been brought to the testing level by the proposed precipitation route with real Li-rich brines. Matsumoto²² used a waveguide-type microwave apparatus to produce CO_2 microbubbles in an aqueous solution containing lithium ions (starting from LiNO₃ salt) to obtain lithium carbonate (Li₂CO₃(s)) nanoparticles. Sun et al.²³ employed a spinning disk reactor to precipitate Li₂CO₃(s) by gas–liquid reactive crystallization of LiOH and CO₂ using an ultrasound field. The ultrasound field, the temperature, and the CO₂ flow rate were found to significantly

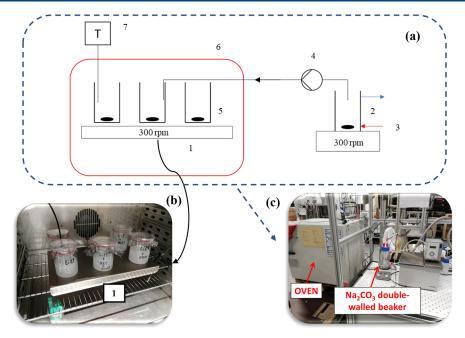


Figure 2. (a) Schematic representation of the employed experimental setup for lithium precipitation with sodium carbonate: (1) six-position magnetic stirrer, (2) double-walled beaker, (3) heating water from a thermostatic bath, (4) peristaltic pump, (5) 250 mL volume beakers, (6) oven, (7) PT100 temperature probe. Pictures of the experimental setup; (b) six-position magnetic stirrer with precipitated lithium carbonate placed in an oven. (c) Whole experimental set up.

influence the $Li_2CO_3(s)$ particle size. The use of a falling film column was also investigated, some years later, by Sun et al.²⁴ for the same $Li_2CO_3(s)$ precipitation process in the LiOH-CO₂ system. Tian et al.²⁵ studied the influence of ammonium hydroxide $(NH_3 \cdot H_2O)$ in the gas-liquid reactive crystallization of $Li_2CO_3(s)$. The ammonium ions were believed to greatly influence the $Li_2CO_3(s)$ precipitation process by inhibiting the re-carbonation of $Li_2CO_3(s)$. Zhou et al.²¹ used a coupled reaction and solvent extraction process to produce Li₂CO₃(s) from the LiCl and CO₂(g) system. HCl was removed, to increase the reaction yield, by solvent extraction using tri-n-octyl amine and iso-octanol as solvent. Han et al.¹⁹ presented a comparison between homogenous Li₂CO₃ precipitation using only soda ash and heterogeneous Li₂CO₃ precipitation employing NaOH and the addition of $CO_2(g)$ from Li₂SO₄ solutions mimicking a waste solution of lithium-containing electrical and electronic equipment. Results showed that both methods can be feasible to recover lithium as lithium carbonate salt from Li₂SO₄ solutions.

On the basis of the above literature review, it is clear how the Li_2CO_3 precipitation process has been extensively studied in the past. However, Li⁺ precipitation has been mostly studied in highly Li-concentrated solutions, with Li⁺ concentrations higher than 10,000 ppm,^{11,19,23,27} with less studies addressing low Li-containing ones, with concentrations lower than 5000 ppm (as in ref 28). Nevertheless, lithium extraction from seawater, brines, and bitterns requires a preliminary concentration step to increase lithium concentrations from tens to thousands of ppm, highlighting the importance of characterizing the precipitation phenomena at low concentration than in conventional processes.

The present paper aims at reporting an extensive experimental campaign to prove the feasibility and provide the most favorable strategies for the recovery of Li⁺ from low-concentration solutions (Li⁺ concentration ~ 4000 ppm). Here, attention is on Li⁺ recovery and purity determined in

several precipitation cases. Specifically, Li₂CO₃(s) precipitation was studied following two precipitation routes: (i) using Na₂CO₃ solution and NaOH solution and CO₂(g) insufflation. Several parameters affecting both precipitation routes were investigated, such as Li⁺/precipitant ratios, solution temperature, and the presence of dissolved monovalent and divalent ions, which can be present in the eluate of Li-MFCDI from the feed bittern (e.g., Na⁺, K⁺, Cl⁻, SO₄²⁻, etc.) and could be further concentrated before crystallization. A purification step using ethanol was also studied to enhance Li₂CO₃ solid purity.

In regard to the NaOH solution and $CO_2(g)$ insufflation route, to the best of the author knowledge's, there are no other studies reporting Li⁺ purity and recovery in Li solutions containing dissolved monovalent and divalent ions mimicking real Li⁺ solutions. Results provide straightforward and useful information for the design of Li₂CO₃ crystallizers for the recovery of lithium from low-Li-concentration solutions.

2. MATERIALS AND METHODS

All precipitation experiments were performed on a laboratoryscale setup, preparing synthetic solutions of LiCl, plus other salts (as simulated feed brine) and Na₂CO₃ or NaOH as precipitation inducing reactants. Details on materials, experimental setups, and procedures are reported in the following sections, while for the sake of brevity, a complete description of the two investigated precipitation routes and a literature overview of previous studies focused on Li₂CO₃ precipitation fundamentals are reported in the Supporting Information.

2.1. Materials. Table S1 in the Supporting Information lists all chemicals used in the Li^+ precipitation experiments. The reagents were of analytical grade and were employed without further purification. Deionized water was used for all experiments. Synthetic solutions were prepared by dissolving the desired salts weighted using a precision balance (Sartorius BCE 653) in a beaker filled with deionized water to a defined total mass of salts and water of ~110 g. The precise mass for

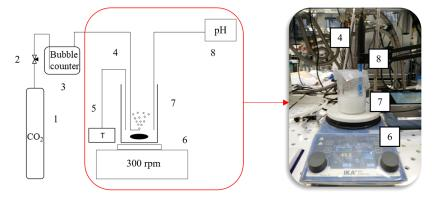


Figure 3. (a) Schematic representation of the experimental setup employed for lithium carbonate precipitation with sodium hydroxide and carbon dioxide insufflation: (1) carbon dioxide bottle, (2) needle valve, (3) bubble counter with a regulator, (4) PE hose for CO_2 insufflation \emptyset 0.5 mm, (5) PT100 thermocouple probe (6) magnetic stirrer with a heating plate, (7) 250 mL beaker, (8) pH electrode with a measuring device. (b) Picture of the experimental setup during Li₂CO₃ precipitation.

each experiment is reported in the relevant tables in the Results and Discussion section. The total volume was determined by measuring the solution density with a DMA 35 density meter (Anton Paar) and knowing the total mass of the solution. LiCl solutions of ~5000 ppm (0.70 M) were prepared aiming at obtaining an initial Li⁺ concentration of ~4000 ppm (0.59 M) after reactant solution addition (which generates a further dilution of the initial feed solution at time t_{o} , at which reaction has not started yet due to the low precipitation kinetics). Exact concentrations for each experiment are reported in the relevant tables in the Results and Discussion section.

2.2. Experimental Setup and Procedure for Li⁺ Precipitation with Na₂CO₃. The employed experimental setup for Li₂CO₃ precipitation tests using Na₂CO₃ solutions is presented in Figure 2. The synthetic brines were stirred steadily in a thermostatic room on a six-position magnetic stirrer and covered with Parafilm to avoid evaporation losses. The temperature of the samples was indirectly checked by measuring the temperature of a blank sample consisting of a beaker filled with a comparable amount of water, via a Pt100 temperature probe. All solutions were stirred at a speed of 300 rpm. The temperature of the Na₂CO₃ solution, to be injected into the abovementioned samples, was controlled using a double-walled beaker connected to a thermostat and set to the same temperature as that of the thermostatic room where the precipitation took place. After reaching the desired constant temperature, the desired volume of a 2.0 M Na₂CO₃ solution was added to the Li⁺-containing solution with a peristaltic pump (SIMDOS 02) at a flow rate of 10 mL/min; the same flow rate and solution concentration were used in all the experiments, unless stated otherwise. In all experiments, the reaction time is considered to start after the complete addition of the Na₂CO₃ solution volume.

2.3. Experimental Setup and Procedure for Li⁺ Precipitation with NaOH and CO₂(g). The experimental setup employed for Li₂CO₃(s) precipitation with NaOH and CO₂(g) insufflation is shown in Figure 3. In this case, an 8.0 M NaOH solution (32 % wt) was employed. The NaOH/LiCl solution was placed in a 250 mL beaker heated and stirred using a RET control-visc white stirrer from IKA, which offers a heating plate whose temperature is controlled based on a feedback signal acquired by a submersed Pt100 temperature probe. When the solution reached the desired temperature, $CO_2(g)$ was supplied through a polyethylene (PE) hose with an inner diameter of 0.5 mm. The hose was placed close to the stirrer to better disperse the gas bubbles and prevent any clogging. To minimize water losses due to evaporation, the beaker was covered with Parafilm. The $CO_2(g)$ feed rate was adjusted by using a needle valve and a downstream bubble counter. The pH was continuously monitored in the precipitation beaker via a temperature-compensated SenTix precision electrode from WTW.

2.4. Sampling and Analytical Procedures. For the quantitative determination of cation concentration in the reacting solution, from which Li⁺ recovery can be calculated, samples were withdrawn with pre-heated syringes (kept at the reaction temperature, to prevent any Li₂CO₃(s) dissolution). After sampling, the solution was filtered with a Berrytec nylon syringe filter (0.22 μ m) and directly diluted 1:100 to interrupt the precipitation kinetics. The solutions were further diluted, and their composition was measured by employing a multiparameter optical emission spectrometer (ICP–OES, Varian 720-ES type).

Multiple determinations of individual measurement points were carried out with a standard deviation of 3%. ICP-OES measurement accuracy was also verified by comparing ICP-OES concentration, measured at the beginning of the experiment, with the one expected from the mass of lithium dissolved in the feed. A deviation lower or equal to 4% was determined in all cases. For the sake of graphical clarity in all plots, the relevant error bars are not reported as they would coincide with the size of the symbols.

To determine Li_2CO_3 solid purity, the precipitated solid samples were separated by vacuum filtration with a Büchner funnel using a cellulose acetate filter having a pore size of 0.45 μ m. After filtration, the crystals were dried in a moisture analyzer (DLB-160-3A by Kern) at 105 °C for 12 h. Part of the dried precipitate was re-dissolved in a 1% HNO₃ solution and further diluted with deionized water. Subsequently, the concentration of dissolved lithium was determined by ICP– OES (see above).

In selected experiments, the precipitate was washed in order to increase its purity. For this purpose, ~0.1 g of Li_2CO_3 was weighted and then suspended in 50 mL of ethanol (w = 70%) solution at room temperature for 1 h. After this step, the precipitate was filtered again, and the purity in Li^+ was determined by ICP–OES.

2.5. Precipitation Performance Parameters. In all the performed experiments, the recovery of lithium was assessed. It was calculated as the difference between the initial and final

mass of lithium in solution divided by its initial mass (eq 1). The final solution volume was inferred as the sum of the volumes of the feed Li-rich brine and the precipitant solution $(Na_2CO_3 \text{ or } NaOH)$.

$$recovery = \frac{c_{initial} \times V_{initial} - c_{final} \times V_{final}}{c_{initial} \times V_{initial}}$$
(1)

The mass purity of precipitate in Li^+ was calculated according to eq 2

$$purity = \frac{\text{mass of } \text{Li}_2 \text{CO}_3(s) \text{eq}}{\text{mass of precipitate}}$$
(2)

where the equivalent mass of Li_2CO_3 was determined from the measured Li^+ concentration in the collected precipitate samples (approximately 100 mg of the dried precipitate, see Section 2.4).

3. RESULTS AND DISCUSSION

3.1. Lithium Precipitation with Na₂CO₃. The influence of several operating parameters on lithium precipitation using Na₂CO₃ was analyzed, addressing in particular (i) the effect of different CO_3^{2-}/Li^+ molar ratios, (ii) the effect of solution temperature and ionic strength (given by NaCl and KCl dissolved salts) and (iii) the effect of the presence of divalent cations (namely, calcium, magnesium, and strontium) and anions (namely, sulfate and bromide ions) in the Li-rich feed brine.

3.1.1. Influence of the $[CO_3^{2-}]/[Li^+]$ Ratio. The influence of the $[CO_3^{2-}]/[Li^+]$ operating ratio on Li⁺ recovery and purity was investigated. Five precipitation scenarios were carried out within the $[CO_3^{2-}]/[Li^+]$ range from 0.25 to 2 (mol/mol). Note that the $[CO_3^{2-}]/[Li^+]$ value of 0.5 represents the stoichiometric precipitation condition, while lower and upper ratio values refer to under- and over-stoichiometric conditions with respect to the excess or lack CO_3^{2-} ions, respectively. A constant temperature of 50 °C and a 300 rpm stirring rate were maintained in all experiments. Details of the reacting quantities for each test are reported in Table S2 in the Supporting Information.

Li⁺ recovery, eq 1, and purity, eq 2, observed at the end of all experiments (after 2 h) are shown in Figure 4.

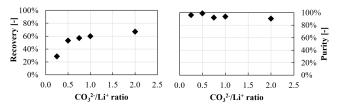


Figure 4. Li $_2CO_3$ recovery and purity as a function of the $[CO_3{}^{2-}]/$ $[Li^{+}]$ ratio.

Li⁺ recovery significantly increases from ~30 to ~60% using a $\text{CO}_3^{2-}/\text{Li}^+$ ratio of 0.25 and 1, respectively. On the other hand, only a slight increase is noticed when increasing the $\text{CO}_3^{2-}/\text{Li}^+$ ratio from 1 to 2, that is, from ~60 to ~65%. Therefore, all the hereinafter reported experiments were carried out using a $\text{CO}_3^{2-}/\text{Li}^+$ ratio of 1. Purity ranges between 98 and 90%, slightly decreasing at high $\text{CO}_3^{2-}/\text{Li}^+$ ratios. In all these cases, the impurities are attributed mainly to trapped Na₂CO₃, remaining in the liquor entrained within the particle cakes after filtration.

3.1.2. Influence of Temperature and Ionic Strength. $Li_2CO_3(s)$ solubility decreases when the temperature is increased (see also the Supporting Information); thus, a beneficial effect of temperature on the precipitation rate is expected. In particular, the influence of temperature on the Li_2CO_3 precipitation process was studied by performing experiments at 50 °C and at 80 °C with and without the presence of other monovalent ions in solution, namely, Na⁺ and K⁺. The presence of dissolved ions (e.g., Na⁺ and K⁺) increases solution ionic strength, which can be calculated as

$$I = 0.5 \sum_{i=1}^{i=n} c_i z_i^2$$
(3)

where I is the solution ionic strength and c_i and z_i are the *i*-th ion concentration and valence, respectively.

Four precipitation tests were carried out using a starting (before Na_2CO_3 solution addition) 0.70 M LiCl solution (i) as a pure salt (I = 0.70 M) or with (ii) 1.5 M KCl (I = 2.20 M), (iii) 2.0 M NaCl (I = 2.70 M), and (iv) both 2.0 M NaCl and 1.5 M KCl (I = 4.20 M). Such NaCl and KCl concentrations were chosen based on preliminary calculation regarding the actual selectivity properties of the Li-MFCDI against monovalent and divalent ions present in the treated brine, as discussed in the introduction and shown in Figure 1. Details for all the four investigated cases are reported in Table S3 in the Supporting Information. In all experiments, solutions were stirred at 300 rpm and a double excess of a 2.0 M Na_2CO_3 solution ($CO_3^{2^2}/Li^+$ ratio of 1), fed at a flow rate of 10 mL/min, was employed.

Li⁺ concentration evolution over time during the precipitation tests is shown in Figure 5.

A final Li⁺ concentration of $\sim 15\%$ lower than the ideal solubility value is obtained in pure LiCl solutions at 50 and 80 °C (Figure 5a), thanks to the over-stoichiometric amount of CO_3^{2-} . Note that, in Figure 5a, the experimental point determined at 3 h was likely affected by some measurements errors, for example, a possible wrong dilution before analysis; therefore, it was excluded from the interpolated Li concentration trend. When other ions are present, Li concentration further decreases reaching values $\sim 25\%$ lower than the ideal solubility value for the case of single K⁺ or Na⁺ ions added (Figure 5b,c). This is induced by the ion salting-out effect between Na⁺, K⁺, and Li⁺ ions that leads to a Li₂CO₃ solubility decrease. The lower Li₂CO₃ solubility induces a higher precipitated Li₂CO₃ mass (higher reaction yield) and, in turn, a lower final Li⁺ concentration in the solutions. The observed results are in accordance with data reported in the literature^{29,30} and better discussed in the Supporting Information. Finally, the simultaneous presence of Na⁺ and K⁺ ions causes a considerable drop in Li⁺ concentration, in the range of \sim 50–60% lower than the ideal solubility at 50 and 80 °C (Figure 5d). It should be also observed that $Li_2CO_3(s)$ precipitation is more than two times faster at 80 $^{\circ}C$ (~20 min) than that at 50 °C (\sim 1 h), but with high ionic strength solutions, the kinetics of the precipitation at medium temperatures seems to be enhanced and the precipitation occurs at a comparable time.

Figure 6 shows the Li recovery and purity as a function of solution ionic strength and temperature. For the tests at 80 $^{\circ}$ C at 0.70 and 4.20 M ionic strength, also recovery and solid purity after the EtOH washing step are reported.

pubs.acs.org/IECR

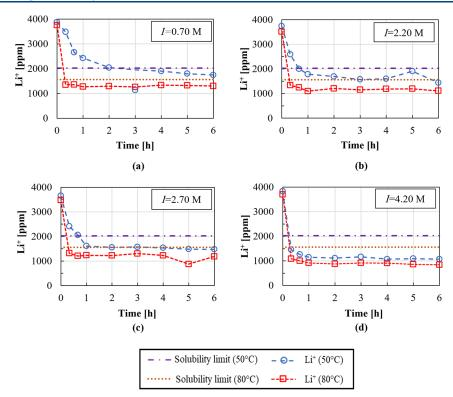


Figure 5. Lithium concentration over time at 50 °C (dashed lines with circle symbols) and 80 °C (dotted lines with square symbols): (a) in pure LiCl (I = 0.70 M) solution and in 0.70 M LiCl solutions adding (b) 1.5 M KCl (I = 2.20 M), (c) 2.0 M NaCl (I = 2.70 M), and (d) 2.0 M NaCl and 1.5 M KCl (I = 4.20 M). Stirring speed = 300 rpm, CO₃^{2–}/Li⁺ ratio = 1, and Na₂CO₃ solution flow rate = 10 mL/min.

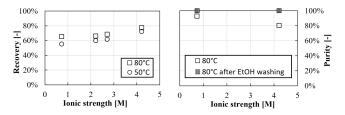


Figure 6. Recovery and purity of $Li_2CO_3(s)$ as a function of ionic strength for Li_2CO_3 precipitation experiments performed with and without the presence of Na⁺ and K⁺ ions in solution.

As already commented, the salting-out effect leads to a higher reaction yield, with a Li⁺ recovery increase passing from values around 55 and 65%, for pure LiCl solution, to 72 and 77% (at 50 and 80 °C, respectively), in the case of simultaneous dissolution of Na⁺ and K⁺ ions. Purity of solids obtained in the two extreme cases was analyzed, showing a significant drop from ~95 to ~80%, due to the presence of Na⁺ and K⁺ salts in the liquor entrapped in the crystals and on the surface of the crystals, which precipitate during the drying process. However, Li₂CO₃(s) purities can be enhanced up to 100% via solid washing with ethanol, causing, on the other hand, a loss of product, resulting in an equivalent reduction of Li recovery from 77 to 57% at 80 °C.

3.1.3. Influence of Divalent Cations: Ca^{2+} , Mg^{2+} and Sr^{2+} . The influence of dissolved divalent cations, that is, Mg^{2+} , Ca^{2+} , and Sr^{2+} ions, in LiCl solutions on the Li₂CO₃(s) precipitation process was studied. Such ions can form poorly soluble compounds in basic CO_3^{2-} -containing solutions. 0.70 M LiCl solutions were prepared also by dissolving 2.0 M NaCl and 1.5 M KCl to increase solution ionic strength. Also, 0.17 M CaCl₂, 0.25 M MgCl₂, and 0.17 M SrCl₂ salts were added

simultaneously and once at time. Details for all the investigated cases are reported in Table S4 in the Supporting Information. Note that all salt concentrations refer to the feed before the addition of Na_2CO_3 solution.

All precipitation tests were carried out at 50 °C with a stirring velocity of 300 rpm and a double excess of a 2.0 M Na_2CO_3 solution (CO_3^{2-}/Li^+ ratio of 1), fed at a flow rate of 10 mL/min. Figure 7 shows Li^+ concentration, after the complete addition of Na_2CO_3 solutions, over time for the cases reported in Table S4.

From Figure 7, in the presence of Ca^{2+} and Sr^{2+} single salts, a final 37% higher lithium concentration, ~1500 mg/L, is attained with respect to that in the case of no divalent ion addition. An even higher Li^+ concentration, that is, ~2000 mg/ L (which means much lower recovery, ~45%), is measured in the presence of Mg^{2+} salt. This can be attributed to the different influences of divalent ions on the Li₂CO₃ solubility. Ma et al.³¹ reported a Li₂CO₃ solubility decrease in the presence of dissolved Mg²⁺ ions, although to a lesser extent with respect to monovalent ion cases. Therefore, it can be expected that also Ca²⁺ and Sr²⁺ reduce Li₂CO₃ solubility, thus inducing a decrease in the final Li⁺ concentration in the solution. The higher final Li⁺ concentration in the Mg²⁺ case, however, can be attributed to the greater initial Mg²⁺ concentration and a possible superior influence of Ca²⁺ and Sr^{2+} on Li_2CO_3 solubility. In all cases, it must stress that, Ca^{2+} , Sr^{2+} , and Mg^{2+} carbonate compounds have a low solubility that likely causes a CO₃²⁻ consumption. This is also confirmed by results presented by King et al.32 that detected traces of CaCO3 and MgCO3 in Li2CO3 compounds precipitated from Li solutions containing 0.033 M Ca^{2+} and Mg^{2+} . The simultaneous presence of the three interfering cations (Ca²⁺, Sr²⁺, and Mg²⁺) inhibits Li₂CO₃ precipitation, most likely due

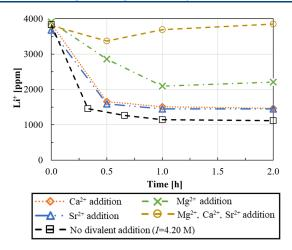


Figure 7. Lithium concentration vs time without any divalent dissolved ions (I = 4.20 M, dashed line with square symbols) and with addition of (i) 0.17 M CaCl₂ (dotted line with rhombus symbols), (ii) 0.25 M MgCl₂ (dashed lines with cross-symbols), (iii) 0.17 M SrCl₂ (dot-dashed lines with triangle symbols), and (iv) 0.17 M CaCl₂ + 0.25 M MgCl₂ + 0.17 M SrCl₂ (dashed lines with circle symbols). Stirring speed = 300 rpm, CO₃²⁻/Li⁺ ratio = 1, and Na₂CO₃ solution flow rate = 10 mL/min. T = 50 °C.

to the complete consumption of carbonates ions by precipitation of the added divalent cation salts.

 Li^+ recovery and purity values in the presence of divalent cations are shown in Figure 8.

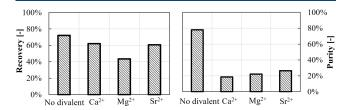


Figure 8. Recovery and purity for Li_2CO_3 precipitation experiments in the presence of divalent cations in high-ionic strength solutions. No recovery was calculated in the simultaneous presence of Ca^{2+} , Sr^{2+} , and Mg^{2+} since no precipitation occurred.

As already commented in Figure 6, Li⁺ recovery can reach a value around 70% for high-ionic strength solutions without any divalent ions. Here, the presence of divalent ions causes a Li⁺ recovery decrease to ~60 and ~40% in the case of Ca^{2+} or Sr^{2+} and Mg²⁺ ions, respectively. Li⁺ recovery is totally inhibited in the simultaneous presence of all three divalent salts (no recovery). The negative impact of the presence of divalent ions can be also observed on the low Li₂CO₃(s) purity, never exceeding 28% due to the co-precipitation of other carbonate compounds. Due to the considerable impact of divalent ion presence on the Li₂CO₃ precipitation process, the influence of Mg^{2+} concentration was further investigated considering only Mg^{2+} traces, which are likely to be present in the Li-MFCDI eluates of the actual SEArcularMINE treatment chain. In this case, precipitation was carried out at 80 °C (again, to focus on the expected condition in the actual treatment chain) by varying the Mg^{2+} concentration from ~0.003 to ~0.044 M. For the sake of brevity, only Li recovery and purity are reported in Figure 9 as functions of the initial Mg concentration.

In this case, Li^+ recovery values are close to ~70% for all Mg^{2+} concentrations, thanks to the higher employed temper-

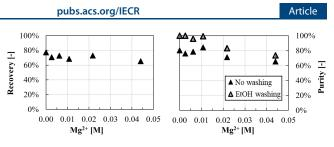


Figure 9. Recovery and purity as a function of initial magnesium concentration. LiCl solutions of 0.70 M with added salts: 2.0 M NaCl and 1.5 M KCl. T = 80 °C. Stirring speed = 300 rpm, CO_3^{2-}/Li^+ ratio = 1, and Na₂CO₃ solution flow rate = 10 mL/min.

ature; although, also in this case, they result in a lower recovery than that obtained with monovalent salts solutions (78%). A non-monotonic Li⁺ purity trend is observed with increasing Mg^{2+} concentration. Specifically, the purity increases from ~80 to ~90% up to a Mg^{2+} concentration of 0.01 M, which further decreases at higher Mg²⁺ concentrations. Purity decreases to values around 60% even at a low Mg concentration of 0.044 M, indicating that the presence of Mg^{2+} ions represents a crucial issue in Li₂CO₃ recovery processes from Mg²⁺-containing sources (a better combined strategy to by-pass this issue will be presented in Section 3.2.3). After the purification step with ethanol, purity values increase, leading to an almost monotonical decreasing trend, when increasing Mg²⁺ concentration. However, for higher Mg²⁺ concentrations, the washing step was unable to reach the 100% purity observed in the previous tests, thus again indicating the dramatic influence of Mg salts co-precipitation on the product purity. Also in this case, a loss of product is observed, resulting in an equivalent reduction of Li recovery from 70 to 57%.

3.1.4. Influence of Sulfates and Bromides on $Li_2CO_3(s)$ Precipitation. The influence of sulfate and bromide anions on the $Li_2CO_3(s)$ precipitation was studied by preparing six different solutions containing 0.70 M LiCl plus

- 1.4 M Na_2SO_4 (I = 4.90 M)
- 1.0 M KCl and 1.4 M Na_2SO_4 (I = 5.90 M)
- 1.0 M NaBr (I = 1.70 M)
- 1.1 M KCl and 1.0 M NaBr (I = 2.80 M).

Note that all salt concentrations refer to solutions before Na_2CO_3 solution addition. All precipitation tests were carried out at 50 °C with a stirring velocity of 300 rpm and a double excess of a 2.0 M Na_2CO_3 solution (CO_3^{2-}/Li^+ ratio of 1), fed at a flow rate of 10 mL/min. The Li⁺ concentration trends during the precipitation time in the presence of sulfate and bromide ions are shown in Figures 10 and 11, respectively.

From Figure 10, it can be seen that the Li_2CO_3 precipitation rate considerably decreases in the presence of sulfate, in accordance with the reported delaying effect of sulfate ions on $Li_2CO_3(s)$ nucleation.³² The delaying effect is reduced in highionic strength solutions, although no precipitation occurs within the experiments time; thus, no recovery and purity were calculated. It is worth noting that the dissolution of Na₂SO₄ salts also causes a salting-in effect that, in turn, leads to a Li_2CO_3 solubility increase, affecting the overall precipitation process.

Figure 11 shows the Li⁺ concentration trend in the presence of Br⁻. It can be observed that Br⁻ ions do not significantly affect the Li precipitation since similar concentration trends as those for pure LiCl solutions, see Figure 5a, are obtained. Furthermore, in the presence of KCl salt (I = 2.80 M), a final

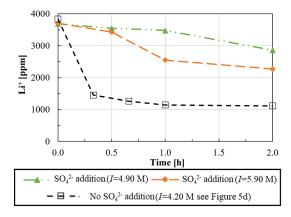


Figure 10. Li⁺ concentration over time in a 0.70 M LiCl solution containing (i) 1.4 M Na₂SO₄ (dashed lines with rhombus symbols, I = 4.90 M), (ii) 1.4 M Na₂SO₄ and 1.0 M KCl (I = 5.90 M, dot-dashed lines with triangle symbols), and (iii) without Na₂SO₄ (I = 4.20 M, dashed lines with square symbols, see Figure 5d). T = 50 °C. Stirring speed = 300 rpm, CO₃^{2–}/Li⁺ ratio = 1, and Na₂CO₃ solution flow rate = 10 mL/min.

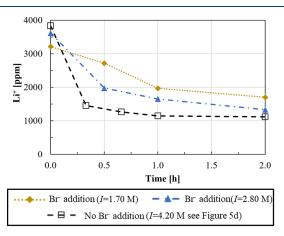


Figure 11. Li⁺ concentration over time in a 0.70 M LiCl solution containing (i) 1.0 M NaBr (I = 1.70 M, dotted lines with rhombus symbols), (ii) 1.1 M KCl and 1.0 M NaBr (I = 2.80 M, dot-dashed lines with triangle symbols), and (iii) without NaBr (I = 4.20 M, dashed lines with square symbols, see Figure 5d). T = 50 °C, stirring speed = 300 rpm, CO₃^{2–}/Li⁺ ratio = 1, and Na₂CO₃ solution flow rate = 10 mL/min.

 Li^+ concentration close to that in high-ionic strength solution without dissolved Br^- ions (I = 4.20 M) is observed.

Figure 12 shows purity and recovery values for Li_2CO_3 solids precipitated from solutions containing Br^- ions.

A Li recovery of ~47% is found in the presence of Br^- ions, which increases up to 63% in higher-ionic strength solutions, almost as that in the case with no Br^- ions (72%, see Figure

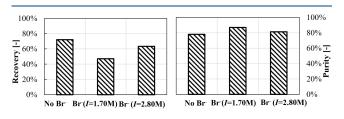


Figure 12. Lithium recovery and purity for ${\rm Li}_2{\rm CO}_3(s)$ precipitation experiments in the presence of Br ions.

5d). Similar purity values are observed in high-ionic strength solutions with and without Br^- ions (~80%).

3.2. Lithium Precipitation with NaOH/CO₂(g). The recovery of Li⁺ using a NaOH solution and CO₂ gas insufflation represents a promising and environmentally friendly strategy for Li₂CO₃(s) production and CO₂ capture. The influence of several operating parameters was investigated on lithium recovery adopting such a precipitation strategy, namely, (i) the influence of the OH⁻/Li⁺ ratio, (ii) the influence of temperature and solution ionic strength, and (iii) the influence of dissolved magnesium ions.

3.2.1. Influence of the OH⁻/Li⁺ Ratio. The influence of the OH⁻/Li⁺ ratio on Li₂CO₃(s) precipitation in a gas-liquid system was investigated within a OH⁻/Li⁺ mole ratio between 1 and 4. Experiments were conducted at 80 °C employing different 8.0 M NaOH volume solutions. The solution was steadily stirred at 300 rpm, and CO₂ gas was fed at a flow rate of ~4.5 L/h. Details of the reacting solutions are reported in Table S5 in the Supporting Information.

In addition to the Li⁺ concentration variation along time, Figure 13 reports also the solution pH and indications on the

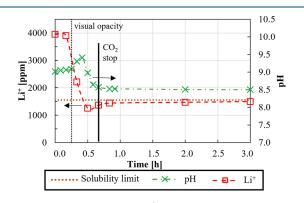


Figure 13. Lithium concentration (dashed lines with square symbols) and pH (dot-dashed lines with cross-symbols) versus time for a OH⁻/ Li⁺ = 2. Li⁺ initial concentration after NaOH solution addition of ~3900 ppm, *T* = 80 °C, and stirring speed = 300 rpm. CO₂ flow rate \approx 4.5 L/h.

visual opacity threshold observed during the experiment, thus allowing a more phenomenological interpretation of the experiment.

For the sake of brevity, such trends are reported only for the OH^{-}/Li^{+} ratio of 2, although similar considerations hold for the other cases.

Starting from time = 0, after the addition of the alkaline reactant and starting insufflating CO_2 , the solution pH increases slightly from 9.0 to 9.1 until the solution becomes turbid, indicating that Li_2CO_3 precipitation has started. Then, pH increases up to ~9.4 to further sharply decrease to 8.5. At such a pH value, $CO_2(g)$ is stopped (40 min) to prevent a pH decrease, causing Li_2CO_3 "re-carbonation" (see the Supporting Information for further details). As for the pH, the Li⁺ concentration remains almost constant until the solution becomes turbid to suddenly drop to a value of ~1300 ppm after 30 min, and then, it slightly increases again to a final concentration of Li_2CO_3 . No further concentration variation is observed after CO_2 interruption.

The recovery and purity as a function of the OH^-/Li^+ ratio are reported in Figure 14.

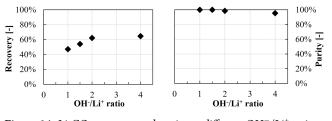


Figure 14. Li₂CO₃ recovery and purity at different OH⁻/Li⁺ ratios.

The Li⁺ recovery increases from \sim 45 to \sim 65%, increasing the OH⁻/Li⁺ ratio from 1 to 4, while purity nearly reaches 100% in all cases.

3.2.2. Influence of Solution Ionic Strength and Temperature. To study the influence of temperature and ionic strength on the Li₂CO₃ precipitation using NaOH solution and CO₂ insufflation, four tests were carried out. Specifically, starting from the reference conditions presented above, an additional precipitation test was performed at 50 °C using pure 0.70 M Li⁺ solutions, and tests at 50 and 80 °C were performed adding 2.2 M NaCl and 3.3 M KCl to increase the solution ionic strength up to 6.20 M. Salt concentrations refer to solutions before NaOH solution addition. Solutions were steadily stirred at 300 rpm. In all the experiments a OH⁻/Li⁺ ratio of 2 was used. The CO₂ flow rate was 1.8 and 4.5 L/h at 50 and 80 °C, respectively. Figure 15 reports solution pH and Li concentrations during the experiment.

As can be seen in Figure 15, solution pH values remain almost constant until the solution becomes turbid. After turbidity detection, pH increases for \sim 30 min to further decrease until CO₂ is stopped. Only in the case of low-ionic strength solutions at 50 °C, pH remains constant after turbidity detection and decreases after \sim 20 min. After CO₂ insufflation interruption, solution pH settles to final values of 8.5 and 9.0 at 80 and 50 °C, respectively. Sun et al.²³ reported pH values of 9.0–9.5 when performing Li_2CO_3 precipitation from 14,000 ppm LiCl solution at 20 °C. Conversely, Han et al.¹⁹ measured a lower pH value of 8.0 at 25 and 50 °C using, however, a staring 20,000 ppm Li_2SO_4 solution.

In all the experiments, Li^+ concentration remains almost constant until the solution turbidity detection to further decrease sharply. In the case of low-ionic strength solutions, final Li^+ concentration values of ~1500 ppm are reached, while, in high-ionic strength solution environment, the final Li^+ concentration decreases up to 50%.

From Figure 15, it is also noted that Li_2CO_3 precipitation is faster at 80 °C, but it is even faster in high-ionic strength solutions, where almost no induction time is recorded.

Li⁺ recovery and purity are reported in Figure 16, along with purity after ethanol washing.

Li⁺ recovery increases from ~50 to ~60% with increasing temperature from 50 to 80 °C. Higher recovery values are measured in high-ionic strength solutions, that is, from 60 to 80% at 80 °C. Purity values are almost 100% in low-ionic strength solutions, but significantly decrease to ~85% in high-ionic strength ones. Purity can be enhanced up to 100% by ethanol washing, causing, however, recovery losses, for example, from ~80 to ~60% in high-ionic strength solutions at 80 °C. Results are in accordance with the discussed influence of monovalent ions on the Li₂CO₃ solubility, presented in Section 3.1.1.

3.2.3. Influence of Magnesium Concentration on $Li_2CO_3(s)$ Precipitation. As discussed in Section 3.1.3, it is expected that LiCl solution from real bitterns may contain traces of Mg²⁺, even after Mg²⁺ removal and selective Li extraction in the abovementioned SEArcularMINE process. Thus, the detrimental influence of Mg²⁺ traces in Li⁺ feed solutions was also studied in the case of NaOH + CO₂

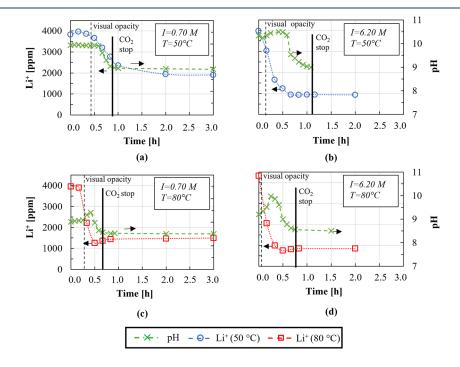


Figure 15. Lithium concentration (dotted lines with circles and square symbols) and pH (dashed lines with cross-symbols) as a function of experimental time. Experiments were performed at 50 (a,b) and 80 °C (c, d) employing 0.70 M LiCl solutions without the addition of further ions (a,c) and adding 2.2 M NaCl, 3.3 M KCl (b,d). Stirring speed of 300 rpm and the OH^-/Li^+ ratio of 2. The CO_2 flow rate of (a,c) 1.8 and (b,d) 4.5 L/h.

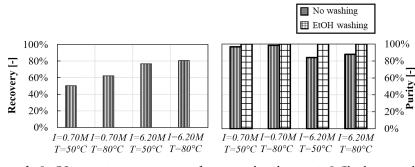


Figure 16. Recovery and purity for Li_2CO_3 precipitation experiments from a gas-liquid system in LiCl solutions with high and low ionic strength at 50 and 80 °C.

precipitation, considering a possible Mg²⁺ concentration range from 0 to 0.2 M. Since $Li_2CO_3(s)$ forms after the addition of NaOH solutions and the insufflation of CO₂, the possibility of performing the precipitation into a two-step process was investigated, with (i) first basification of the solution (OH⁻ addition stage), in which $Mg(OH)_2$ solids precipitated and were then filtered out and (ii) carbonization (CO₂ insufflation stage) of the filtered solution for lithium carbonate precipitation. For comparison purposes, for the case of a LiCl solution containing a Mg²⁺ concentration of 0.08 M only, $Li_2CO_3(s)$ precipitation was performed with and without filtration. All experiments were performed adding 1.8 M NaCl and 3.0 M KCl to increase ionic strength of the solution. Salt concentrations refer to solutions before NaOH addition. Temperature was kept at 50 °C, and solutions were stirred at 300 rpm. The CO₂ flow rate was \approx 4.0 L/h.

Li⁺ recovery and purity values as a function of Mg²⁺ concentration are reported in Figure 17.

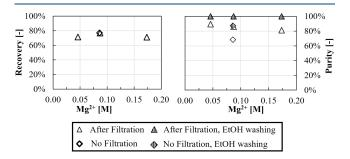


Figure 17. Recovery and purity over magnesium concentration in 0.70 M LiCl, a OH⁻/Li⁺ ratio of 2, 3.0 M KCl and 1.8 M NaCl. T = 50 °C, a stirring speed of 300 rpm, and a CO₂ flow rate of ≈4.0 L/h.

Similar final Li(1) concentrations of ~800 ppm were measured in all tests leading to recovery values of about ~70-75%. Purity decreases with increasing Mg^{2+} concentration from 90% (0.04 M Mg²⁺) to 80% (0.18 M Mg²⁺) caused by the co-precipitation of $Mg(OH)_2(s)$ and $MgCO_3$. Purities can be enhanced up to 100% by applying ethanol washing. It is worth noting that, when the basification step (in which $Mg(OH)_2$ precipitates) is not followed by filtration (case at Mg²⁺ 0.08 M), a similar recovery of \sim 75% is observed, while purity considerably drops from ~87 to ~68%. In this case, the ethanol washing step is not able to increase the purity above 90%, as it was also reported in Section 3.1.3. Such a result demonstrates that $Mg(OH)_2$ precipitation and filtration before CO₂ insufflation and Li₂CO₃ precipitation can be employed as a promising approach to first eliminate Mg²⁺ content in LiCl solutions and then obtain Li₂CO₃ solids with high purity (\sim 90%) and recovery (\sim 70%).

3.3. Comparison between Li⁺ Precipitation Using Na₂CO₃ and NaOH/CO₂ Insufflation. The precipitation of Li₂CO₃ in LiCl solutions using either Na₂CO₃ or NaOH solutions and CO₂(g) insufflation alternatives was extensively addressed in Sections 3.1 and 3.2. Table 1 reports a comparison between recovery and purity results obtained from the two precipitation approaches: (i) in the case of a double excess of the precipitants at 80 °C (reference case, see Sections 3.1.1 and 3.2.1), (ii) at a low temperature of 50 °C (see Figures 5a and 15a), (iii) in the presence of high-ionic strength solutions at 80 °C (Figures 5d and 15d), and (iv) in LiCl solution in the presence of 0.04 M Mg²⁺ concentration at 80 °C (Figures 9 and 17).

From Table 1, it can be observed that temperature is a crucial parameter for Li recovery. The lowest recovery values of \sim 50% are, in fact, achieved at 50 °C. Li recovery can be

Table 1. Comparison between Li^+ Recovery and Purity Obtained Using Either Na_2CO_3 or NaOH Solution and $CO_2(g)$ Insufflation Precipitation Routes

	precipitation method	T [°C]	recovery [%]	purity [%]	equivalent recovery after EtOH washing [%]	purity after EtOH washing [%]
reference case	$Na_2CO_{3'}$ ($CO_3^{2-}/Li^+ = 1$)	80	~62	~95		
	NaOH & $CO_2(g)$, (OH ⁻ /Li ⁺ = 2)	80	~60	~99		
low temperature	Na ₂ CO ₃	50	~55	~94		
	NaOH & CO ₂ (g)	50	~50	~97	~45	~100
high ionic strength	Na ₂ CO ₃	80	~77	~80	~53	~100
	NaOH & CO ₂ (g)	80	~80	~90	~60	~100
0.04 M Mg concentration	Na_2CO_3	80	~65	~65	~50	~75
	NaOH & CO ₂ (g) after filtration	80	~70	~90	~60	~100

increased by using high-ionic strength solutions, reaching the highest measured recovery value of 80% when using NaOH and CO₂ insufflation at 80 °C. On the other hand, purity values range from 65 to 90% in high-ionic strength solution or in the presence of Mg ions. Conversely, solids produced from pure LiCl solutions exhibit purities higher than 94%. The ethanol washing step allows the production of 100% pure solids, causing, however, a Li⁺ reduction of equivalent recovery that ranges from 45 to 63%. Results also highlight that the $Li_2CO_3(s)$ precipitation using NaOH solutions and CO_2 insufflation can be pursued as a promising alternative for the simultaneously recovery of Li⁺ and CO₂ capture since results are similar to those obtained using the classical Na₂CO₃ precipitant, especially due to the option of enhancing the purity by a simple filtration step without losing the product in the presence of divalent ions.

 $\rm Li_2CO_3$ reaction times can also be compared between results of the two precipitation approaches, see Figures 5 and 15. Specifically, precipitation times were selected when Li⁺ concentrations did not vary more than 10% in two consecutive measurements. Table 2 reports a comparison between the precipitation times at 50 and 80 °C in LiCl solutions with and without salt addition.

Table 2. Comparison of the Reaction Times during Li₂CO₃ Precipitation Tests

temperature [°C]	solution	Na ₂ CO ₃ [min]	NaOH and CO ₂ (g) [min]
50	pure LiCl	300	120
	high ionic strength	60	60
80	pure LiCl	60	60
	high ionic strength	60	50

 Li_2CO_3 precipitation is faster at 80 °C, showing similar reaction times of about 50–60 min for both precipitation approaches. Similar reaction times are also observed in high-ionic strength solutions. At 50 °C, the precipitation is faster in gas–liquid systems (120 min against 300 min for Na₂CO₃), while it is more than two times faster in high-ionic strength solutions.

3.4. Process Performance Comparison with the State of Art. For the sake of comparison with the state of art, an overview of recent literature studies is reported below for the Li_2CO_3 precipitation from Li brines, followed by a comparative table with the present work's best identified scenario.

An et al.³³ presented a two-stage Li extraction process from Uyuni Salar brine (Bolivia) containing 700–900 mg/L Li⁺ and 15,000–18,000 mg/L Mg²⁺, among the other ions. First Mg²⁺, Ca²⁺, and sulfates were removed by precipitation using lime and sodium oxalate. Then, the purified brine was concentrated 30 folds by evaporation, reaching a final Li⁺ concentration of 20,000 mg/L. The concentrated brine also contained 56,000, 52,000, <0.05, 350, and 20,000 mg/L concentrations of Na⁺, K⁺, Ca²⁺, Mg²⁺, and SO₄^{2–}, respectively. Li₂CO₃ precipitation was performed at 80–90 °C by the addition of Na₂CO₃. Li₂CO₃ solid purity was higher than 99.55%, after employing hot-water washing, while the recovery was estimated to be higher than 90%. Jiang et al.³⁴ investigated the production of Li₂CO₃ from lithium brines adopting a laboratory-scale electrodialysis system. A synthetic brine was prepared to mimic the ion concentration in Zabuye lake brines (China)

that contain a Li⁺ concentration of 879 mg/L. The brine was first treated with Na₂CO₃ to reduce Ca²⁺ and Mg²⁺. Afterward, a conventional electrodialysis process was employed to increase the Li⁺ concentration up to 3485 mg/L. The concentrated solution had also 7319, 5.3, and 37 mg/L concentrations of Na⁺, Ca²⁺ and Mg²⁺. After Li₂CO₃ precipitation, a secondary crystallization step was adopted to increase powder purity from 90.33 to 95.30%. Unfortunately, the authors did not provide information regarding Li⁺ recovery. Um and Hirato³⁵ studied the recovery of lithium from seawater adopting an adsorption Li⁺ selective step with the manganese oxide adsorbent and a further precipitation step. The obtained brine was treated using NaOH to reduce Ca²⁺ and Mg²⁺. Na₂CO₃ solution was added into the Li solution that was concentrated by evaporation at 100 °C, decreasing the solution volume to 67, 53, and 40%. The Li₂CO₃ yield varied from 51 to 77%; however, the purity decreased from 99.4 to 98.7%. Xu et al.³⁶ developed a two-step process to produce battery-grade lithium carbonate from the Damxungcuo saline lake brine (Tibet). The brine contained 360 mg/L Li⁺, 54,000 mg/L, 7,300 mg/L, and 810 mg/L Na⁺, K⁺, and Mg²⁺, respectively. Li₂CO₃ solids were first produced by evaporation of saline lake solutions and then added to the Li brine. Lime milk and H_2O_2 were employed to remove insoluble compounds, NaOH was added to deplete Fe species concentration, and oxalic acid was added to remove $Mg(OH)_2$ and Na_2CO_3 to treat Ca. After purification, industrial-grade Li2CO3 was obtained that was further treated using CO2 and EDTA-Li (lithium 2carboxyhydrazine-1,1,2-tricarboxylate) at 85 °C to increase its purity up to 99.6% with a recovery of about 84%. Zhao et al.²⁷ studied the recovery of lithium carbonate from synthetic lithium chloride solutions using ultrasounds. Lithium sulfate solutions with a Li concentration between 5000 and 25,000 mg/L were obtained from the leachate of the cathode scrap of lithium-ion batteries. The precipitation process was conducted at 70 °C. Na₂CO₃ was added at one time, immediately applying ultrasounds. Recovery and purity were compared with those of classical stirred precipitation systems without the use of ultrasounds. Recovery increased adopting ultrasound varying from 45 to 60 and from 70 to 80% for an initial Li⁺ concentration of 5000 and 10,000 mg/L, respectively. Purity also increased using ultrasounds, showing values higher than 98% at such concentrations. Quintero et al.³⁷ developed a process for the direct production of magnesium-doped Li₂CO₃ solids by direct co-precipitation of $Mg(OH)_2$ treating industrial Li-enriched brines. An industrial refined brine from the Albemarle industrial plant (North of Chile) was used with a concentration of 0.030, 1.14, 0.04, 0.02, and 3.22 % wt for Ca²⁺, Mg²⁺, Na⁺, K⁺, and Li⁺, respectively. Ca²⁺ was removed by using oxalate and NaOH solutions. Furthermore, NaOH was added to precipitate the remaining magnesium. Na₂CO₃ solution was used at a 1:2 Li⁺ ratio to co-precipitate Li₂CO₃. The Li₂CO₃ precipitation process occurred with a Li⁺ initial concentration of 30,000 ppm performed at 80 °C. The Li₂CO₃/Mg(OH)₂ solid recovery was 88%.

Table 3 reports a comparison between Li_2CO_3 precipitation approaches presented in the literature and the best scenarios addressed in the present work.

Results indicate how the NaOH and CO_2 (g) precipitation route conducted at 80 °C in a high-ionic strength Li solution leads to final Li recovery and purity values not too far from those of the other presented approaches in the literature. Specifically, a recovery of 80% is slightly lower than the other

Industrial & Engineering Chemistry Research

pubs.acs.org/IECR

Table 3. Con	Table 3. Comparison Between Li ₂ CO ₃ Precipitation Approaches Presented in the Literature and the Best Scenarios Addressed in the Present Work	scipitation Approaches P	resented in the Literat	ure and the Best So	cenarios Addressed	in the Present Work	
	An et al. ³³	Jiang et al. ³⁴	Um and Hirato ³⁵	Xu et al. ³⁶	Zhao et al. ²⁷	Quintero et al. ³⁷	present work
Li solution	Uyuni salar brine (Bolivia)	synthetic	seawater	Damxungcuo saline lake brine (Tibet)	synthetic	Albemarle industrial plant (North of Chile)	synthetic
Li concentration	evaporation electrodialysis i (from 700–900 to 20,000 mg/L) (from 879 to 3485 mg/L)	electrodialysis (from 879 to 3485 mg/L)	adsorption and evaporation (from 0.17 mg/L)	lithium seeds in a Li brine of 360 mg/L	5000-25,000 mg/L	3000 mg/L	~4000 mg/L with high ionic strength
precipitation conditions	80–90 °C Na ₂ CO ₃	Na_2CO_3	100 °C, Na ₂ CO ₃	20–85 °C, Na ₂ CO ₃	ultrasounds. 70 °C, Na ₂ CO ₃	80 °C, Na ₂ CO ₃ double excess	80 °C, NaOH & CO ₂ (g), high ionic strength
Li recovery	expected >90%		51-77%	84%	60-80%	88%	80% (60% after EtOH washing)
Li purity	99.55% after hot water washing	95.3% after secondary crystallization	99.4–98.7%	99.6% after CO ₂ and EDTA–Li	>98%		90% (100% after EtOH washing)

reported values, while the purity passes from 90% of the raw precipitated product up to 100% via an ethanol washing step, thus also confirming the need for a purifying step mentioned in most of the literature studies.

4. CONCLUSIONS

An extensive experimental investigation on lithium carbonate precipitation from moderately concentrated Li-rich brine was presented, with a focus on recovery and solid purity. Li⁺ was precipitated via homogenous and heterogeneous crystallization routes using Na₂CO₃ and a gas (CO₂)–liquid (NaOH–LiCl) system. Numerous parameters affecting the crystallization process were investigated, also mimicking expected scenarios for implementation within the SEArcularMINE valorization chain with real saltworks bitterns, for example, by dissolving monovalent and divalent ions in Li⁺-containing solutions. For the first time, to the best of authors' knowledge, experimental results were conducted in the case of heterogeneous Li₂CO₃(s) precipitations in the presence of added monovalent and divalent ions in the LiCl–NaOH–CO₂ system.

First, the influence of reaction temperature and solution ionic strength, by addition of other monovalent ions, that is, K⁺ and Na⁺, in the feed LiCl solutions was investigated. Li⁺ recovery varied from 50%, in the case of low-ionic strength solutions using NaOH and CO₂(g) at 50 °C, to 80%, in highionic strength solutions at 80 °C employing both precipitation routes. This was not only due to the higher employed temperature at which Li₂CO₃ had a lower solubility but also due to the interaction between Li⁺, Na⁺, and Ca²⁺ ions that caused a further Li₂CO₃ solubility decrease (salting-out effect). On the other hand, Li₂CO₃(s) purity decreased from ~95–99 to ~80–90% due to the higher concentration of other cations, namely, Na⁺ and K⁺. It is interesting to note that higher purities were obtained using NaOH solutions and the CO₂(g) insufflation precipitation approach.

 $Li_2CO_3(s)$ precipitation was found to be faster in high-ionic strength solutions, probably induced by the interaction between added cations, where reaction at 50 °C mostly occurred within 60 min, while up to 120 min were needed in low-ionic strength ones. Such a difference was not observed at 80 °C, where the high temperature led to very similar precipitation rates, thus marking a clear influence of the Li_2CO_3 solubility on the precipitation process.

Afterward, the influence of divalent cations and anions, namely, Ca^{2+} , Sr^{2-} , Mg^{2+} , Br^- , and SO_4^{-2-} , added in high-ionic strength LiCl feed solutions was analyzed when employing Na_2CO_3 precipitant solutions. Only the influence of dissolved Mg^{2+} ions was studied in the case of NaOH and $CO_2(g)$ insufflation. The addition of Ca^{2+} , Sr^{2+} , and Br^- ions caused a slight decrease in Li⁺ recovery from ~80 to ~60% with respect to the case with no divalents. Purity considerably dropped to values of ~20% in the presence of Ca^{2+} and Sr^{2+} ions, while a negligible variation was observed in the presence of Br^- due to the low solubility of carbonate compounds that mostly precipitated together with Li₂CO₃ in the presence of Ca^{2+} and Sr^{2+} ions in solution.

 SO_4^{2-} ions dramatically affected the precipitation process, which was totally inhibited for the 2 h of experimental run caused by the increase in Li₂CO₃ solubility and the delay effect of SO_4^{2-} ions on the precipitation process (salting-in effect).

of $SO_4^{2^-}$ ions on the precipitation process (salting-in effect). Considering the presence of Mg^{2+} ions, 40% Li⁺ recovery and 20% Li₂CO₃(s) purity were obtained with 0.25 M Mg²⁺ using the Na₂CO₃ precipitation route. Further experiments with lower Mg^{2+} concentrations, that is, from 0 to 0.05 M, confirmed the high impact of Mg^{2+} on $Li_2CO_3(s)$ purity that was ~60% even at a Mg^{2+} concentration of 0.05 M, caused by the low solubility of Mg carbonate species.

In the case of the NaOH and CO_2 insufflation precipitation route, a two-step precipitation process was implemented. First, NaOH solution was added, raising the pH and leading to the precipitation of Mg insoluble salts, and then, CO_2 was insufflated in the filtered solution. The method was found to be very effective: high Li⁺ recovery (~70%) and high Li₂CO₃(s) purity (~80%) were obtained even starting with a 0.20 M MgCl₂ solution.

 Li_2CO_3 (s) purity was successfully enhanced in several cases by employing an ethanol washing step that allowed to reach solid purity values of ~99% accompanied, however, by a Li loss of about 10–20%.

Overall, the results provide important guidelines for the best choice of operational conditions and process control for industrial scale-up of Li⁺ recovery from relatively lowconcentration brines. Specifically, it was demonstrated that precipitation should be performed at a high temperature (80 °C) to decrease Li₂CO₃ solubility, thus achieving higher recovery values. NaCl and KCl salts can be employed to increase Li recovery, thanks to the induced salting-out effect. On the other hand, a purity decrease is expected, requiring a further purification step. Divalent ions should be removed before precipitation due to the low solubility of their carbonate and hydroxide compounds that precipitate using both Na₂CO₃ and NaOH solutions. Sulfate ions should be reduced as much as possible before precipitation since they cause a Li₂CO₃ solubility increase (salting-in) and a kinetic delay effect. In regard to process control, care must be taken for the accurate control of the pH, especially in the case of the NaOH and CO₂ precipitation route. In this case, CO₂ insufflation must be blocked before re-carbonation of Li₂CO₃. It is worth noting that the NaOH and CO2 insufflation precipitation route represents an appealing potential industrial application, as also discussed in Section 3.4, whose performance is going to be demonstrated on a pilot scale, in the second phase of the SEArcularMINE project, treating real Li-rich brines.

ASSOCIATED CONTENT

1 Supporting Information

The Supporting Information is available free of charge at https://pubs.acs.org/doi/10.1021/acs.iecr.2c01397.

Fundamentals of $Li_2CO_3(s)$ precipitation routes by Na_2CO_3 or $NaOH/CO_2$ addition along with tables reporting details of the experimental tests discussed in the main text (PDF)

AUTHOR INFORMATION

Corresponding Authors

- Andrea Cipollina Dipartimento di Ingegneria, Università degli Studi di Palermo (UNIPA), Palermo 90128, Italy; orcid.org/0000-0003-0570-195X; Email: andrea.cipollina@unipa.it
- Daniel Winter Fraunhofer Institute for Solar Energy Systems ISE, Freiburg 79110, Germany; Email: daniel.winter@ ise.fraunhofer.de

Authors

- Giuseppe Battaglia Dipartimento di Ingegneria, Università degli Studi di Palermo (UNIPA), Palermo 90128, Italy; orcid.org/0000-0001-8094-0710
- Leon Berkemeyer Fraunhofer Institute for Solar Energy Systems ISE, Freiburg 79110, Germany
- José Luis Cortina Chemical Engineering Department, Escola d'Enginyeria de Barcelona Est (EEBE), Universitat Politècnica de Catalunya (UPC)-BarcelonaTECH, Barcelona 08930, Spain; © orcid.org/0000-0002-3719-5118
- Marc Fernandez de Labastida Chemical Engineering Department, Escola d'Enginyeria de Barcelona Est (EEBE), Universitat Politècnica de Catalunya (UPC)-BarcelonaTECH, Barcelona 08930, Spain
- Julio Lopez Rodriguez Chemical Engineering Department, Escola d'Enginyeria de Barcelona Est (EEBE), Universitat Politècnica de Catalunya (UPC)-BarcelonaTECH, Barcelona 08930, Spain

Complete contact information is available at: https://pubs.acs.org/10.1021/acs.iecr.2c01397

Author Contributions

G.B.: conceptualization, validation, data curation, writing original draft, writing—review and editing, visualization, and supervision. L.B.: conceptualization, methodology, validation, investigation, data curation, writing—original draft, and visualization. A.C.: conceptualization, methodology, writing review and editing, project administration, and funding acquisition. J.L.C.: conceptualization, review and editing, supervision, and project administration. M.F.d.L.: methodology, review and editing. J.L.R.: conceptualization, review, and editing. D.W.: conceptualization, methodology, validation, investigation, resources, data curation, writing—review and editing, visualization, supervision, and project administration. **Notes**

The authors declare no competing financial interest.

ACKNOWLEDGMENTS

This project has received funding from the European Union's Horizon 2020 research and innovation program under grant agreement no. 869467 (SEArcularMINE). This output reflects only the author's view. The European Health and Digital Executive Agency (HaDEA) and the European Commission cannot be held responsible for any use that may be made of the information contained therein.

REFERENCES

(1) Bello, A. S.; Zouari, N.; Da'ana, D. A.; Hahladakis, J. N.; Al-Ghouti, M. A. An Overview of Brine Management: Emerging Desalination Technologies, Life Cycle Assessment, and Metal Recovery Methodologies. *J. Environ. Manage.* **2021**, *288*, 112358.

(2) Kumar, A.; Naidu, G.; Fukuda, H.; Du, F.; Vigneswaran, S.; Drioli, E.; Lienhard, J. H. Metals Recovery from Seawater Desalination Brines: Technologies, Opportunities, and Challenges. *ACS Sustain. Chem. Eng.* **2021**, *9*, 7704–7712.

(3) Al-Absi, R. S.; Abu-Dieyeh, M.; Al-Ghouti, M. A. Brine Management Strategies, Technologies, and Recovery Using Adsorption Processes. *Environ. Technol. Innovat.* **2021**, *22*, 101541.

(4) Pramanik, B. K.; Nghiem, L. D.; Hai, F. I. Extraction of Strategically Important Elements from Brines: Constraints and Opportunities. *Water Res.* **2020**, *168*, 115149.

(5) Loganathan, P.; Naidu, G.; Vigneswaran, S. Mining Valuable Minerals from Seawater: A Critical Review. *Environ. Sci.: Water Res. Technol.* 2017, 3, 37–53. (6) Alsabbagh, A.; Aljarrah, S.; Almahasneh, M. Lithium Enrichment Optimization from Dead Sea End Brine by Chemical Precipitation Technique. *Miner. Eng.* **2021**, *170*, 107038.

(7) Meng, F.; McNeice, J.; Zadeh, S. S.; Ghahreman, A. Review of Lithium Production and Recovery from Minerals, Brines, and Lithium-Ion Batteries. *Miner. Process. Extr. Metall. Rev.* **2021**, *42*, 123–141.

(8) Ambrose, H.; Kendall, A. Understanding the Future of Lithium: Part 1, Resource Model. J. Ind. Ecol. **2020**, 24, 80–89.

(9) Kavanagh, L.; Keohane, J.; Garcia Cabellos, G. G.; Lloyd, A.; Cleary, J. Global Lithium Sources-Industrial Use and Future in the Electric Vehicle Industry: A Review. *Resources* **2018**, *7*, **5**7.

(10) Bonin, L.; Deduytsche, D.; Wolthers, M.; Flexer, V.; Rabaey, K. Boron Extraction Using Selective Ion Exchange Resins Enables Effective Magnesium Recovery from Lithium Rich Brines with Minimal Lithium Loss. *Sep. Purif. Technol.* **2021**, *275*, 119177.

(11) Han, B.; Porvali, A.; Lundström, M.; Louhi-Kultanen, M. Lithium Recovery by Precipitation from Impure Solutions – Lithium Ion Battery Waste. *Chem. Eng. Technol.* **2018**, *41*, 1205–1210.

(12) Zheng, H.; Dong, T.; Sha, Y.; Jiang, D.; Zhang, H.; Zhang, S. Selective Extraction of Lithium from Spent Lithium Batteries by Functional Ionic Liquid. *ACS Sustain. Chem. Eng.* **2021**, *9*, 7022–7029.

(13) Chen, X.; Luo, C.; Zhang, J.; Kong, J.; Zhou, T. Sustainable Recovery of Metals from Spent Lithium-Ion Batteries: A Green Process. ACS Sustain. Chem. Eng. 2015, 3, 3104–3113.

(14) Biswal, B. K.; Jadhav, U. U.; Madhaiyan, M.; Ji, L.; Yang, E. H.; Cao, B. Biological Leaching and Chemical Precipitation Methods for Recovery of Co and Li from Spent Lithium-Ion Batteries. *ACS Sustain. Chem. Eng.* **2018**, *6*, 12343–12352.

(15) Kumar, A.; Fukuda, H.; Hatton, T. A.; Lienhard, J. H. Lithium Recovery from Oil and Gas Produced Water: A Need for a Growing Energy Industry. *ACS Energy Lett.* **2019**, *4*, 1471–1474.

(16) Meshram, P.; Pandey, B. D.; Mankhand, T. R. Extraction of Lithium from Primary and Secondary Sources by Pre-Treatment, Leaching and Separation: A Comprehensive Review. *Hydrometallurgy* **2014**, *150*, 192–208.

(17) Toba, A. L.; Nguyen, R. T.; Cole, C.; Neupane, G.; Paranthaman, M. P. U. S. Lithium Resources from Geothermal and Extraction Feasibility. *Resour. Conserv. Recycl.* **2021**, *169*, 105514.

(18) Liu, J.; Zhang, Y.; Miao, Y.; Yang, Y.; Li, P. Alkaline Resins Enhancing Li+/H+Ion Exchange for Lithium Recovery from Brines Using Granular Titanium-Type Lithium Ion-Sieves. *Ind. Eng. Chem. Res.* **2021**, *60*, 16457–16468.

(19) Han, B.; Anwar UI Haq, R.; Louhi-Kultanen, M. Lithium Carbonate Precipitation by Homogeneous and Heterogeneous Reactive Crystallization. *Hydrometallurgy* **2020**, *195*, 105386.

(20) Zhou, W.; Li, Z.; Xu, S. Extraction of Lithium from Magnesium-Rich Solution Using Tri-n-Butyl Phosphate and Sodium Hexafluorophosphate. *J Sustain Metall* **2021**, *7*, 1368–1378.

(21) Yáñez-Fernández, A.; Inestrosa-Izurieta, M. J.; Urzúa, J. I. Concurrent Magnesium and Boron Extraction from Natural Lithium Brine and Its Optimization by Response Surface Methodology. *Desalination* **2021**, *517*, 115269.

(22) Matsumoto, M.; Morita, Y.; Yoshinaga, M.; Hirose, S. I.; Onoe, K. Reactive Crystallization of Lithium Carbonate Nanoparticles by Microwave Irradiation of Aqueous Solution Containing CO2 Microbubbles. J. Chem. Eng. Jpn. **2009**, 42, S242–S248.

(23) Sun, Y.; Song, X.; Wang, J.; Yu, J. Preparation of Li 2CO 3 by Gas-Liquid Reactive Crystallization of LiOH and CO 2. *Cryst. Res. Technol.* 2012, 47, 437–442.

(24) Sun, Y. Z.; Song, X. F.; Jin, M. M.; Jin, W.; Yu, J. G. Gas-Liquid Reactive Crystallization of Lithium Carbonate by a Falling Film Column. *Ind. Eng. Chem. Res.* **2013**, *52*, 17598–17606.

(25) Tian, M.; Wang, Z.; Cao, J.; Guo, J.; Gong, X. Insight into Lithium Carbonate Crystallization in the Mild Reaction System LiCl-NH3·H2O-CO2 by Stabilizing the Solution with NH3·H2O. *J. Cryst. Growth* **2019**, *520*, 46–55. (26) Zhou, Z.; Liang, F.; Qin, W.; Fei, W. Coupled Reaction and Solvent Extraction Process to Form Li2CO3: Mechanism and Product Characterization. *AIChE J.* **2014**, *60*, 282–288.

(27) Zhao, C.; Zhang, Y.; Cao, H.; Zheng, X.; Van Gerven, T.; Hu, Y.; Sun, Z. Lithium Carbonate Recovery from Lithium-Containing Solution by Ultrasound Assisted Precipitation. *Ultrason. Sonochem.* **2019**, *52*, 484–492.

(28) Zhu, S. G.; He, W. Z.; Li, G. M.; Zhou, X.; Zhang, X. J.; Huang, J. W. Recovery of Co and Li from Spent Lithium-Ion Batteries by Combination Method of Acid Leaching and Chemical Precipitation. *Trans. Nonferrous Met. Soc. China* **2012**, *22*, 2274–2281.

(29) Sun, Y.; Song, X.; Wang, J.; Luo, Y.; Yu, J. Unseeded Supersolubility of Lithium Carbonate: Experimental Measurement and Simulation with Mathematical Models. *J. Cryst. Growth* **2009**, *311*, 4714–4719.

(30) Wang, H.; Du, B.; Wang, M. Study of the Solubility, Supersolubility and Metastable Zone Width of Li2CO3 in the LiCl-NaCl-KCl-Na2SO4 System from 293.15 to 353.15K. *J. Chem. Eng. Data* **2018**, *63*, 1429–1434.

(31) Ma, Y.; Zhang, Z.; Li, K.; Pang, D. Effects of K+, Na+, Mg2 and B4O72- Coexistence Impurities on Crystalline Characteristics of Lithium Carbonate. *IOP Conf. Ser. Mater. Sci. Eng.* **2019**, *612*, 022011.

(32) King, H. E.; Salisbury, A.; Huijsmans, J.; Dzade, N. Y.; Plümper, O. Influence of Inorganic Solution Components on Lithium Carbonate Crystal Growth. *Cryst. Growth Des.* **2019**, *19*, 6994–7006. (33) An, J. W.; Kang, D. J.; Tran, K. T.; Kim, M. J.; Lim, T.; Tran, T.

Recovery of Lithium from Uyuni Salar Brine. *Hydrometallurgy* **2012**, *117–118*, 64–70.

(34) Jiang, C.; Wang, Y.; Wang, Q.; Feng, H.; Xu, T. Production of Lithium Hydroxide from Lake Brines through Electro-Electrodialysis with Bipolar Membranes (EEDBM). *Ind. Eng. Chem. Res.* **2014**, *53*, 6103–6112.

(35) Um, N.; Hirato, T. Precipitation Behavior of Ca(OH)2, Mg(OH)2, and Mn(OH)2 from CaCl2, MgCl2, and MnCl2 in NaOH-H2O Solutions and Study of Lithium Recovery from Seawater via Two-Stage Precipitation Process. *Hydrometallurgy* **2014**, 146, 142–148.

(36) Xu, Z.; Zhang, H.; Wang, R.; Gui, W.; Liu, G.; Yang, Y. Systemic and Direct Production of Battery-Grade Lithium Carbonate from a Saline Lake. *Ind. Eng. Chem. Res.* **2014**, *53*, 16502–16507.

(37) Quintero, C.; Dahlkamp, J. M.; Fierro, F.; Thennis, T.; Zhang, Y.; Videla, Á.; Rojas, R. Development of a Co-Precipitation Process for the Preparation of Magnesium Hydroxide Containing Lithium Carbonate from Li-Enriched Brines. *Hydrometallurgy* **2020**, *198*, 105515.